
AKASISON GUTTER OUTLET L/XL75 FOR CONCRETE GUTTER WITH COVERING



Akasison gutter outlet XL 75




Drill hole of Ø110 in the metal gutter.




knock in plugs.




Drill hole for knock in plugs Ø 10 mm, 45mm deep.



Clean and degrease area of outlet. Use for example acetone.

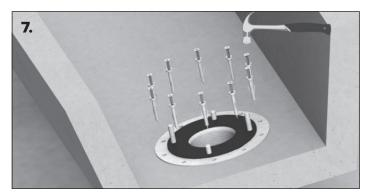


Apply primer on concrete gutter on area covered by outlet.




Apply kit to make the connection of the gutter and the outlet leak-tight.


AKASISON GUTTER OUTLET L/XL75 FOR CONCRETE GUTTER WITH COVERING




Gutter and the outlet leak-tight.



Seal the gutter around the outlet and the srews.



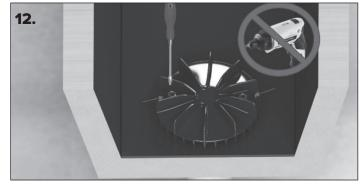
Provide covering with holes for studs and guide covering over studs.



Mount clamb flange with nuts provided.



Remove the covering from the inlet of the gutter outlet.



Mount air baffle with nuts provided. Do not use an electric screwdriver.